Lots - For Sale/Lease

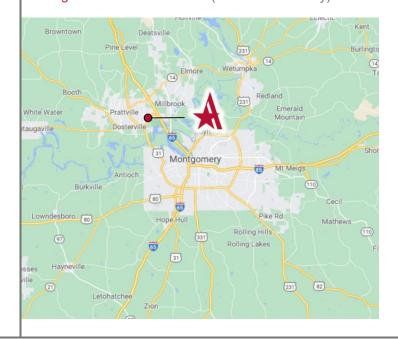




List Price Call for pricing

Acreage 42 +/- acres available

Zoning B-2 (maximum flexibility)



#### **HIGHLIGHTS**

- + Class A Business Park in Prattville, AL
- + Located in an Opportunity Zone
- + One mile from I-65 Exit 179 Cobbs Ford Road
- + 498 hotel rooms within a 10 minute walk
- + Continuous sidewalks and golf cart paths throughout
- + Rough graded sites have utilities and storm detention



### Joe Turner, CCIM

joeturner@allsouthcorp.com (334) 399-2155

### **Jake Whaley, CCIM**

jakewhaley@allsouthcorp.com (334) 358-0047

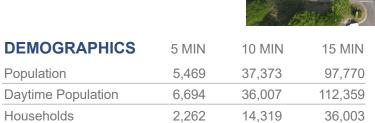
Lots - For Sale/Lease

#### LEGENDS PARK / COBBS FORD RD



#### **HIGHLIGHTS**

- + One mile from I-65 Exit 179 Cobbs Ford Road
- + Located at the gateway to Robert Trent Jones Golf Trail at Capitol Hill (80,000 rounds of golf per year)
- + 498 hotel rooms within a 10 minute walk
- + Sites are rough graded and have utilites and detention
- + Legends Pkwy connects to more than 500,000 SF of retail at The Exchange and Prattville Town Center



\$56,635

\$54.681

Median HH Income



#### **LOT 10 | 2.7 ACRES**



### **LOT 13 | 0.92 ACRES**

\$46,775

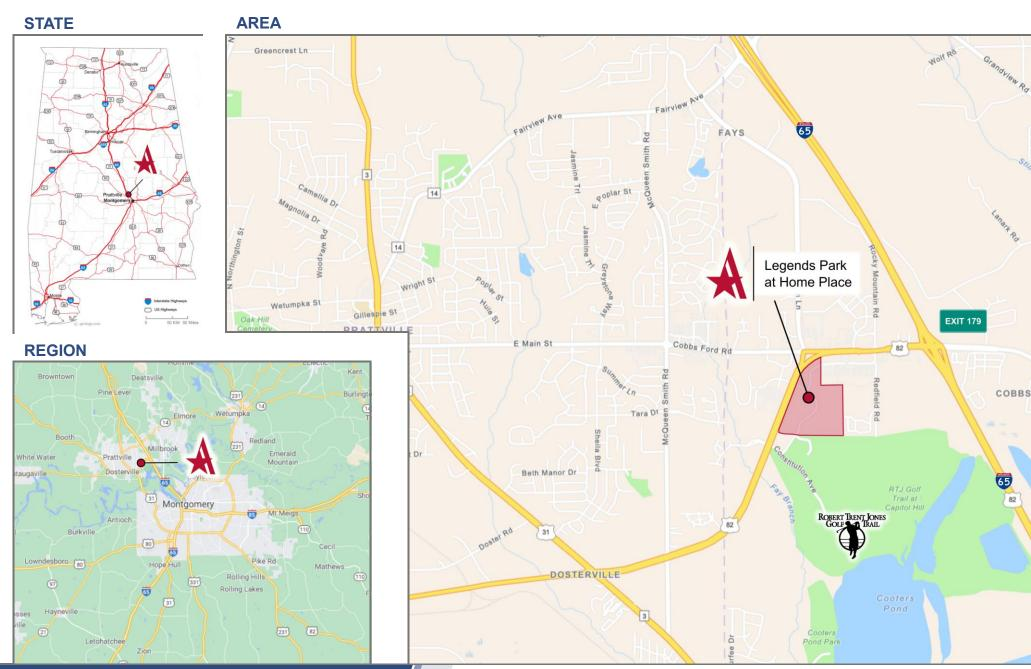


#### TRAFFIC COUNTS

Cobbs Ford Road	26,662 AADT
US HWY 82	13,134 AADT

## Lots - For Sale/Lease





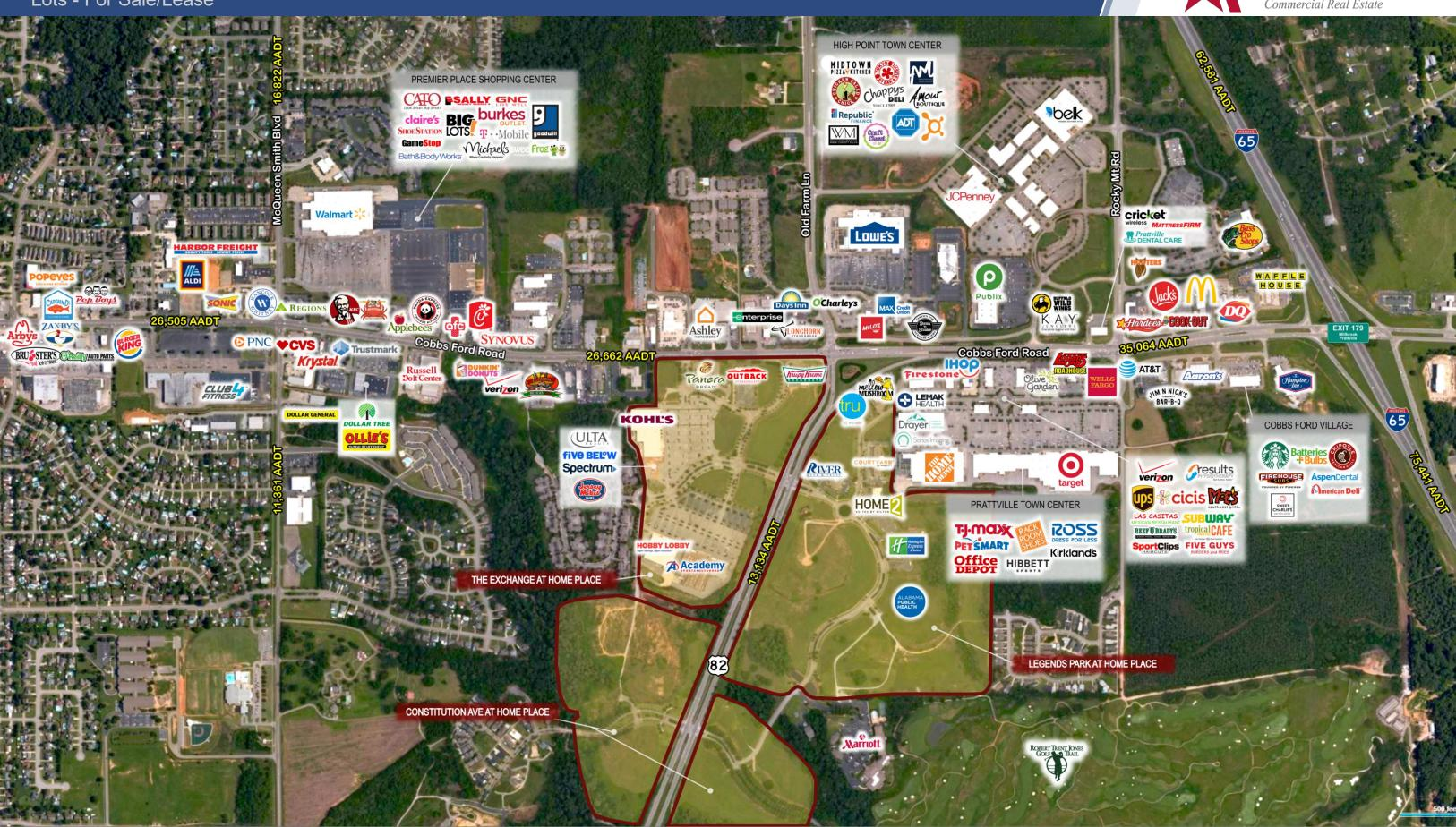
Lots - For Sale/Lease





Lots - For Sale/Lease







## Lots - For Sale/Lease

POPULATION	5 minutes	10 minutes	15 minutes
2000 Population	2,455	24,958	91,397
2010 Population	3,640	31,996	91,574
2020 Population	4,237	36,030	95,635
2025 Population	4,449	37,586	98,006
2000-2010 Population: Annual Growth Rate	4.02%	2.52%	0.02%
2010-2020 Population: Annual Growth Rate	1.49%	1.17%	0.42%
2020-2025 Population: Annual Growth Rate	0.98%	0.85%	0.49%

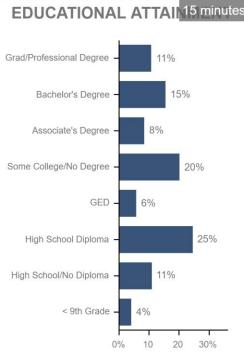
HOUSEHOLDS	5 minutes	10 minutes	15 minutes
2000 Households	947	9,315	31,778
2010 Households	1,547	12,322	33,572
2020 Households	1,784	13,832	35,212
2025 Households	1,871	14,431	36,125
2000-2010 Households: Annual Growth Rate	5.03%	2.84%	0.55%
2010-2020 Households: Annual Growth Rate	1.40%	1.13%	0.47%
2020-2025 Households: Annual Growth Rate	0.96%	0.85%	0.51%

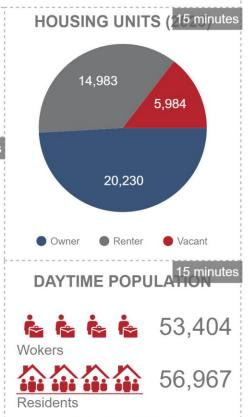
## RACE AND HISPANIC 15 minutes Hispanic -Pacific Islander - 0% Asian American Indian Black White 51% 60% 40 15 minutes INCOME



Per Capita Household Income

## **DEMOGRAPHICS**





10,371

Total Daytime Population

(2020)

### Joe Turner, CCIM

Income

joeturner@allsouthcorp.com (334) 399-2155

### **Jake Whaley, CCIM**

jakewhaley@allsouthcorp.com (334) 358-0047